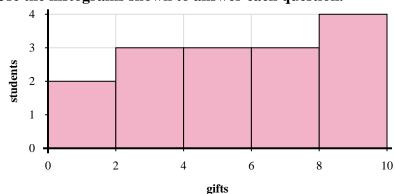
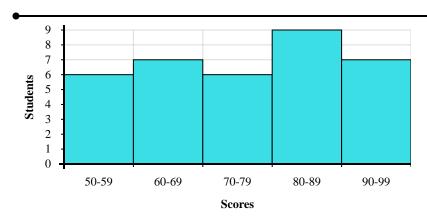


Use the histograms shown to answer each question.



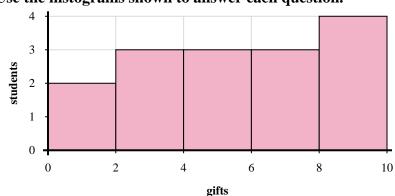
- 1) How many students received between 0 and 2 gifts?
- 2) How many students are represented in this histogram?
- 3) If a student received 6 gifts which bar would they be added to?
- 4) Most students received between _____ and ____ gifts.



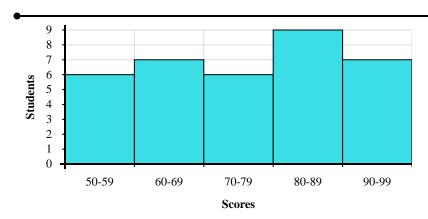
- 5) How many students are represented in this histogram?
- **6**) How many students scored between a 50 and 60?
- 7) Most students scored between a _____ and ____.
- 8) If a student scored a 54 which bar would they be added to?

- 1. _____
- 2
- 3. _____
- 4. _____
- 5. _____
- 6. _____
- 7. _____
- 8. _____

Use the histograms shown to answer each question.



- How many students received between 0 and 2 gifts?
- 2) How many students are represented in this histogram?
- If a student received 6 gifts which bar would they be added to?
- Most students received between _____ and _____ gifts.



- How many students are represented in this histogram?
- How many students scored between a 50 and 60?
- Most students scored between a _____ and _____.
- 8) If a student scored a 54 which bar would they be added to?