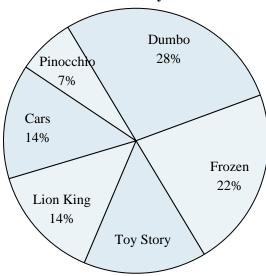


Use the graph to solve.

## **Favorite Disney Movie**



- 1) What percent of people said either Cars or Dumbo was their favorite?
- 2) Which movie was the most popular?
- 3) Which movie was the least popular?
- 4) Which two movies did about half the people say was their favorite?
- 5) What percent of people said Lion King was their favorite?

# gerbil hamster 10% spider cat 28%

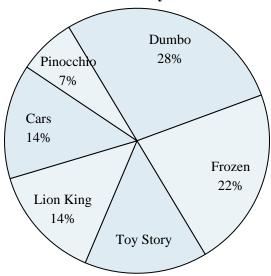
- 6) What percent of people said the cat was their favorite pet?
- 7) What percent of people preferred either the hamster or the spider?
- 8) Which pet did the greatest number of people like?
- 9) Which two pets did about half the people say was their favorite?
- 10) Which pet did the least amount of people say was their favorite?

# **Answers**

- 1.
- 2.
- 3.
- 4. \_\_\_\_\_
- 5. \_\_\_\_\_
- 6. \_\_\_\_
- 7. \_\_\_\_\_
- 8.
- 9. \_\_\_\_\_
- 10. \_\_\_\_\_

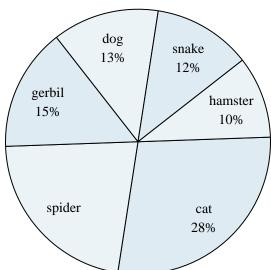
Use the graph to solve.

## **Favorite Disney Movie**



- 1) What percent of people said either Cars or Dumbo was their favorite?
- 2) Which movie was the most popular?
- 3) Which movie was the least popular?
- 4) Which two movies did about half the people say was their favorite?
- 5) What percent of people said Lion King was their favorite?

### **Favorite Pet**



- 6) What percent of people said the cat was their favorite pet?
- 7) What percent of people preferred either the hamster or the spider?
- 8) Which pet did the greatest number of people like?
- 9) Which two pets did about half the people say was their favorite?
- **10**) Which pet did the least amount of people say was their favorite?

# **Answers**

- 1. **42%**
- 2. **Dumbo**
- 3. **Pinocchio**
- 4. Dumbo & Frozen
- 5. **14%**
- 6. **28%**
- 7. **32%**
- cat
- 9. cat & spider
- 10. hamster