

Partition and label each shape.


Ex) Split the shape into 2 equal parts and label each part.




2) Split the shape into 6 equal parts and label each part.




4) *Split the shape into 3 equal parts and label each part.*




6) Split the shape into 8 equal parts and label each part.



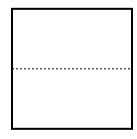
8) Split the shape into 4 equal parts and label each part.




1) Split the shape into 8 equal parts and label each part.




3) Split the shape into 4 equal parts and label each part.




5) Split the shape into 6 equal parts and label each part.



7) Split the shape into 2 equal parts and label each part.




9) Split the shape into 3 equal parts and label each part.

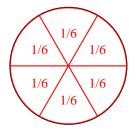


Partition and label each shape.


Ex) Split the shape into 2 equal parts and label each part.



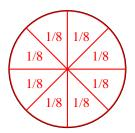
2) Split the shape into 6 equal parts and label each part.



4) *Split the shape into 3 equal parts and label each part.*

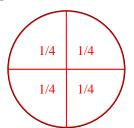


6) Split the shape into 8 equal parts and label each part.

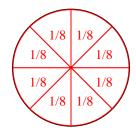


8) Split the shape into 4 equal parts and label each part.

www.CommonCoreSheets.com




1) Split the shape into 8 equal parts and label each part.



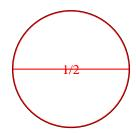
3) Split the shape into 4 equal parts and label each part.

1/4	1/4
1/4	1/4

5) Split the shape into 6 equal parts and label each part.



7) Split the shape into 2 equal parts and label each part.



9) Split the shape into 3 equal parts and label each part.

78 67 56 44 33 22 11

